

Drinking Water Portfolio Model Number Matrix





TABLE OF CONTENTS

Matrix Guidelines	2
ezH2O® Bottle Filler Models	2
Enhanced ezH2O Bottle Filler — Water Cooler Combos	2
ezH2O Bottle Filler — Water Cooler Combos	3
ezH2O, Other Models	3
ezH2O Liv Residential and Commercial	4
ezH2O In-wall Bottle Filler Models	4
Architectural Fountains with Integral ezH2O	5
Architectural Fountains with ezH2O Retrofit Bottle Filler	5
ezH2O with Architectural Water Cooler	6
ezH2O Outdoor Tubular Bottle Filling Stations	6
Wall Mount Water Cooler Models	7
EZ and EMABF Family Water Coolers	7
Vandal-resistant VRC Water Coolers	8
SwirlFlo® and Soft Sides® Models · · · · · · · · · · · · · · · · · · ·	9
SwirlFlo Water Coolers	9
Soft Sides Water Coolers	10
SwirlFlo and Soft Sides Fountains	11
Outdoor Fountains · · · · · · · · · · · · · · · · · · ·	12
Outdoor Tubular Fountains	12
Outdoor Stone Fountains	12
Legacy Wall and Floor Mount Models	13





All Elkay drinking water solutions are ADA-compliant when properly installed. See product specification sheet for details.



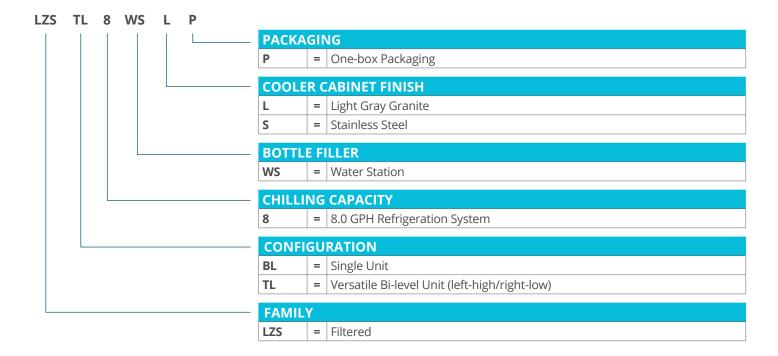
MATRIX GUIDELINES

- Filtered water coolers and bottle fillers begin with an "L."
- · Models ending in "K" indicate a kit or pick-to-order (PTO) item, which ships in multiple cartons (except for EZWSRK and LZWSRK models).
- Standard "TL" bi-level design is left-high/right-low. "TLR" indicates a bi-level reverse configuration with left-low/righthigh. EZS and LZS units feature a versatile design that accommodates both.
- "G" or "GRN" indicates a green, high-efficiency refrigeration system.
- Units with "F" indicate glass filler prepped and require purchase of the glass filler accessory (LK1110 and LK1114) to be field installed. Models with a back or recessed design, such as EHFSA and EFRC, use the LK109A glass filler, which is factory installed.
- · "BL" means blank.
- "VR" indicates vandal-resistant model.



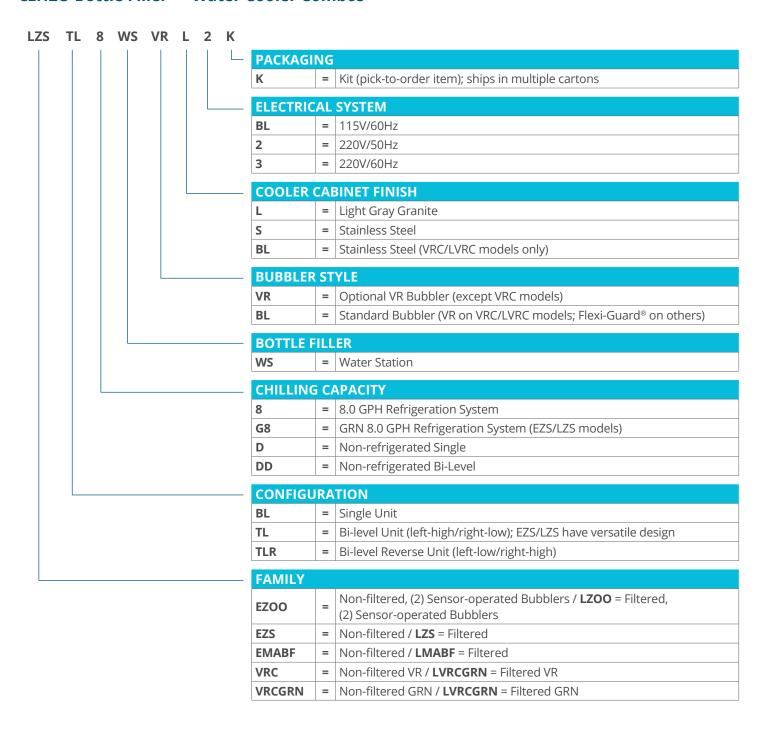
ezH2O® BOTTLE FILLER MODELS

Enhanced ezH2O Bottle Filler — Water Cooler Combos





ezH2O Bottle Filler — Water Cooler Combos

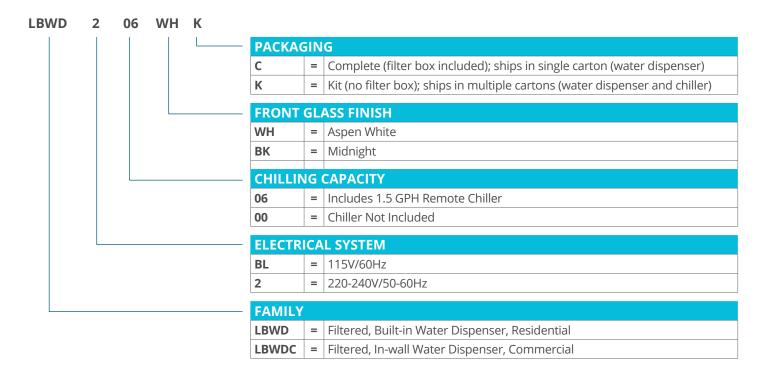


Other ezH2O Bottle Filler Models:

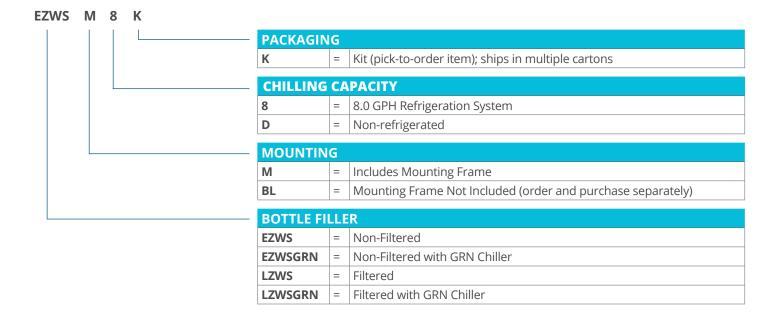
- EZWSRK = Non-filtered Retrofit / LZWSRK = Filtered Retrofit
- EZWSSM = Non-filtered Surface Mount / LZWSSM = Filtered Surface Mount
- EMASM = Non-filtered Mechanical Surface Mount
- EMASMB = Non-filtered Mechanical Surface Mount Battery-powered with Visual Monitor / LMASMB = Filtered
- EZ8WSSSMC = Non-filtered Refrigerated Surface Mount / LZ8WSSSMC = Filtered Refrigerated Surface Mount
- **DSSBF8S** = Filtered Refrigerated Floor Standing Bottle Filling Station



ezH2O Liv Residential and Commercial

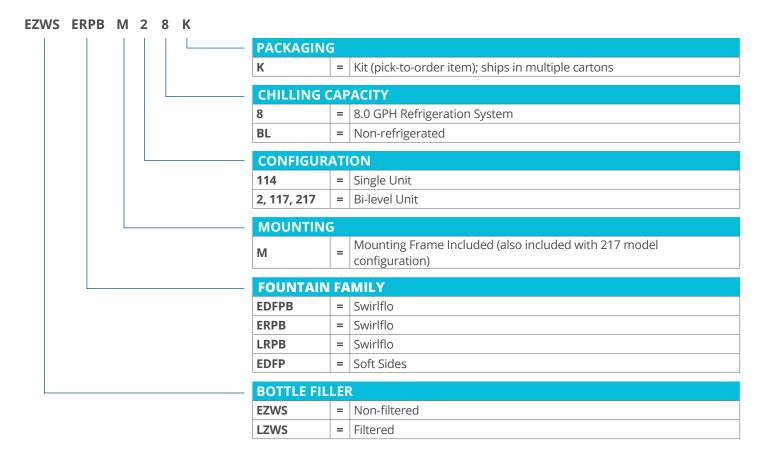


ezH2O In-Wall Bottle Filler Models

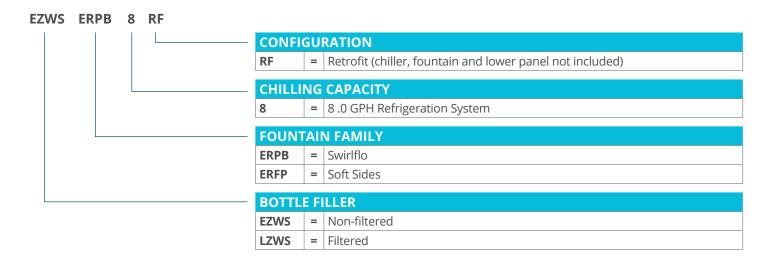




Architectural Fountains with Integral ezH2O

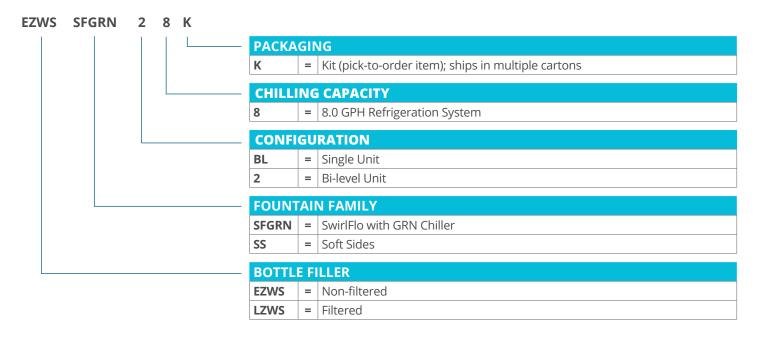


Architectural Fountains with ezH2O Retrofit Bottle Filler





ezH2O with Architectural Water Cooler



ezH2O Outdoor Tubular Bottle Filling Stations

LK4420BF 1U	FRK	BLU						
			FINISH					
			BGE	=	Beige	ORN	=	Orange
			BLK	=	Black	PUR	=	Purple
			BLU	=	Blue	RED	=	Red
			BRN	=	Brown	TER	=	Terracotta
			EVG	=	Evergreen	WHT	=	White
			GRY	=	Gray	YLW	=	Yellow
			FRFF7F-RI	:CIC	STANT OPTION			
			BL	=	Standard (ships in single ca	rton)		
			FRK	=	Freeze-resistant ("K" indica multiple cartons		nple	te model); ships in
			CONFIGU	RA ^T	TION			
			1L	=	Single Bottle Filler, Lower F	leight Loca	tion	
			1M	=	Single Bottle Filler, Middle	Height Loca	atior	1
			1U	=	Single Bottle Filler, Upper F	leight Loca	tion	
			DB	=	Includes Pet Fountain			
			MODEL					
			LK4400BF	=	Single Pedestal			
			LK4405BF	=	Single Wall Mount ADA			
			LK4410BF	=	Single Pedestal			
			LK4420BF	=	Dual ADA Pedestal			
			LK4430BF	=	Triple ADA Pedestal			
			LK4481BF	=	Hands-free Foot Pedal Accompatible with select mod			



WALL MOUNT WATER COOLER MODELS

EZ and EMABF Family Water Coolers

		VK	8	L	F	2J	O	C						
									PACKAGING					
									С	=	Complete Bi-level Unit			
									BL	=	Singles will be blank; Bi-level Unit; One-side replacement only			
									ELECTRI	CA	L SYSTEM			
									BL	=	115V/60Hz			
								2JO	=	220V/50Hz				
									3JO	=	220V/60Hz			
									GLASS F	ILL	ER OPTION			
									F	=	Prepped for Glass Filler (order and purchase separately)			
									BL	=	Not Prepped for Glass Filler			
									COOLER	C/	ABINET FINISH			
									L	=	Light Gray Granite			
									S	=	Stainless Steel			
									CHILLIN	G (CAPACITY			
									8	=	8.0 GPH Refrigeration System			
									G8	=	GRN 8.0 GPH Refrigeration System (EZS/LZS models only)			
									D	=	Non-refrigerated, Single			
									DD	=	Non-refrigerated, Bi-level			
									BUBBLE	R S	TYLE			
									VR	=	Optional VR Bubbler (except VRC models)			
									BL	=	Standard Bubbler (VR on VRC/LVRC models; Flexi-Guard on others)			
												CONFIG	UR	ATION
									BL	=	Single Unit			
									TL	=	Bi-level Unit (left-high/right-low); EZS/LZS have versatile design			
									TLR	=	Bi-level Reverse Unit (left-low/right-high)			
					FAMILY									
									EZS	=	Non-filtered / LZS = Filtered			
									EZO(S)	=	Non-filtered, (1) Sensor-operated Bubbler			
									EZOO(S)	=	Non-filtered, (2) Sensor-operated Bubblers			
									EMABF	=	Non-filtered / LMABF = Filtered			
									LZO(S)	=	Filtered, (1) Sensor-operated Bubbler			
									LZOO(S)	=	Filtered, (2) Sensor-operated Bubblers			



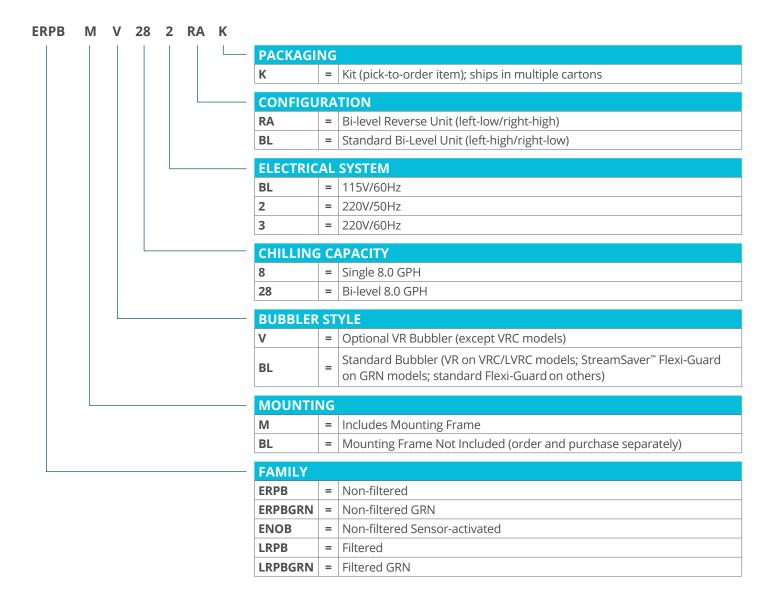
Vandal-resistant VRC Water Coolers

LVRC TL SC FR 8 S F 2JO C **PACKAGING** = Complete Bi-level Unit C = | Singles will be blank; Bi-level Unit; One-side replacement only BL**ELECTRICAL SYSTEM** = 115V/60Hz 2]0 = 220V/50Hz 3J0 = 220V/60Hz **GLASS FILLER OPTION** = Prepped for Glass Filler (order and purchase separately) BL = Not Prepped for Glass Filler **COOLER CABINET FINISH** = Stainless Steel (not noted on (L)VRCGRN models) **CHILLING CAPACITY** = 8.0 GPH Refrigeration System D = Non-refrigerated Single DD = Non-refrigerated Bi-level FROST RESISTANCE = Optional Frost Resistance (includes heater strip) FR = Frost Resistance Not Included BL **LOUVER SCREENS** SC = Includes Louver Screens BL = Louver Screens Not Included **CONFIGURATION** BL = | Single Unit TL = Bi-level Unit (left-high/right-low) = Bi-level Reverse Unit (left-low/right-high) **TLR FAMILY** LVRC = | Filtered VR LVRCGRN = Filtered GRN **LVRCHD** = Filtered VRC = Non-filtered VR VRCGRN Non-filtered GRN **VRCHD** = Non-filtered VR 14 Gauge



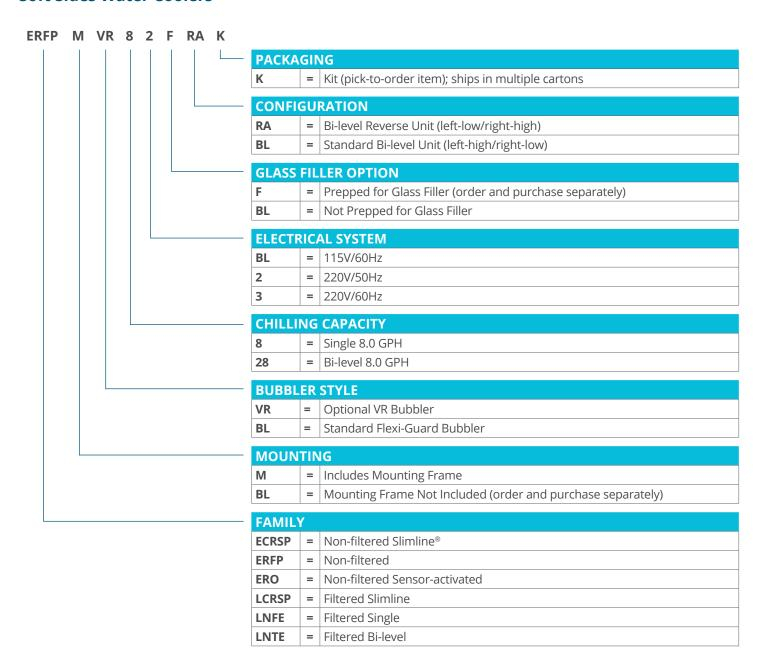
SWIRLFLO® AND SOFT SIDES® MODELS

SwirlFlo Water Coolers



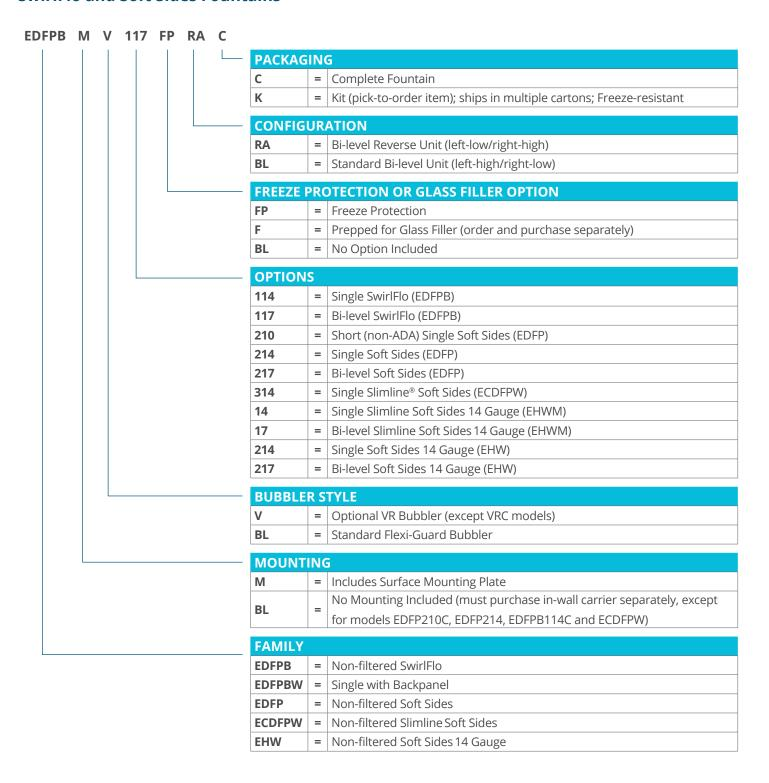


Soft Sides Water Coolers





SwirlFlo and Soft Sides Fountains

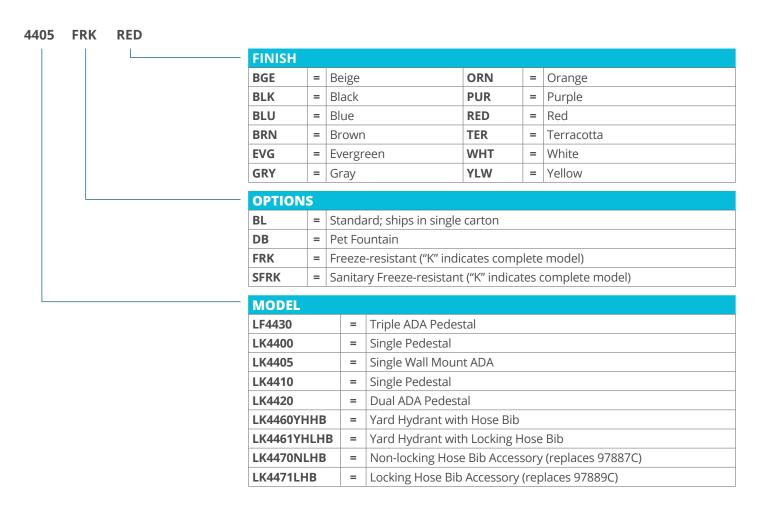


NOTE: The Premium Composite models are indicated with an R, such as EDFP214RC and EDFPVR217RFPK.



OUTDOOR FOUNTAINS

Outdoor Tubular Fountains



Outdoor Stone Fountains

SFR

(4590 FR FOUNTAIN) **OPTIONS** = Standard; ships in single carton BL FR Freeze-resistant; ships in multiple cartons

SFR

MODEL		
LK4590	=	Single ADA Pedestal Arm
LK4591	=	Single Pedestal (not ADA)
LK4592	=	Single Wall Mount (not ADA)
LK4593	=	Single Wall Mount ADA
LK4595	=	Dual ADA Pedestal

= | Sanitary Freeze-resistant; ships in multiple cartons

LK4590



LEGACY WALL AND FLOOR MOUNT MODELS

EWTLA 8 L F 2 K EWCA 8 T F 3YJO

PACKAG	PACKAGING									
K		Kit (pick-to-order item); ships in multiple cartons;	EWTLA/LWTLA models							
BL	:	Singles will be blank; Bi-level Unit; One-side replacement only; ships in single carton								
ELECTRI	ICAL	SYSTEM								
BL	:	: 115V/60Hz								
2(Y/Z) (JO)) :	220V/50Hz								
3(Y/Z) (JO) :	220V/60Hz								
OPTION	OPTIONS									
_		Prepped for Glass Filler (order and purchase sepa	rately) (except EHFSA and							
F		ESWA models)								
F	:	Glass Filler Included (LK109A, EHFSA and ESWA models)								
P	:	Foot Pedal Activation								
K	:	Backpanel Included								
BL	:	Not Prepped for Glass Filler	Not Prepped for Glass Filler							
COOLER	COOLER CABINET FINISH									
L	:									
S	:									
Т	:	= Sandalwood								
CHILLIN	NG C	APACITY								
3	= 3	0 GPH Refrigeration System 14 = 14.0	GPH Refrigeration System							
4	= 4	0 GPH Refrigeration System 16 = 16.0	GPH Refrigeration System							
5	= 5	0 GPH Refrigeration System 20 = 20.0	GPH Refrigeration System							
8	= 8	0 GPH Refrigeration System D = Non	-refrigerated							
10	= 1	0.0 GPH Refrigeration System								
FAMILY	AMILY									
EWA =		Non-filtered Deluxe Wall Mount Single / LWAE = Filtered version								
EWTLA	=	Non-filtered Deluxe Wall Mount Bi-Level / LWTLA = Filtered version								
EWCA	=	Non-filtered Compact Wall Mount / LWCE = Filtered version								
HEW	=	Non-filtered Slant Front Compact Wall Mount								
ESWA	=	Non-filtered Simulated Semi-recessed								
EHFSA	=	Non-filtered ADA Wall Mount / OHFA = VR								

Non-filtered Space-ette® Floor Mount / **LFDE** = Filtered version Non-filtered Deluxe Floor Mount / **LFAE** = Filtered version

Non-filtered Deluxe Floor Mount Hot and Cold

Non-filtered Deluxe Floor Mount Sensor-activated Non-filtered Deluxe Floor Mount Water-cooled

Non-filtered Deluxe Floor Mount Corrosion-resistant

Non-filtered Deluxe Floor Mount Hazardous Location

2	elkay com	

FD700

EFA EFHA

EFO

EFW

EFWC

EFY

=



About Elkay

For more than 101 years, Elkay® Manufacturing has been making innovative products and providing exceptional customer care. Family owned since 1920, Elkay began by making residential butler and pantry sinks. Today, the company has grown to include faucets, foodservice fixtures, water delivery products and architectural millwork in addition to world-class sinks. We are proud to be America's No. 1 selling kitchen sink company, as well as a leading manufacturer of award-winning water delivery products, including the ezH2O® bottle filling station.

Like your family, Elkay has values and traditions that endure. We take pride in offering reliable products that inspire change and leave the world a better place for generations to come. Headquartered in Downers Grove, Illinois, Elkay is American owned and operated providing thousands of jobs that support our families and communities.